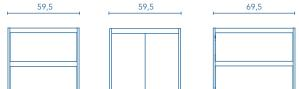
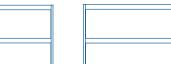
FURNITURE AND AUXILIARIES

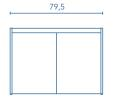
UNITS

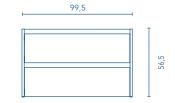




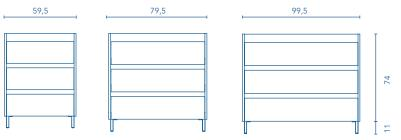


79,5



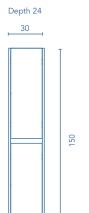


The 120 measurements are based on the 60 modules.

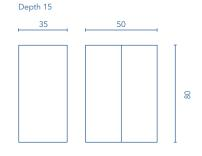


The 120 measurements are based on the 60 modules.

COLUMN



WALL UNIT



FINISHES











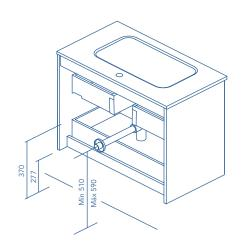
* Measures in cm.

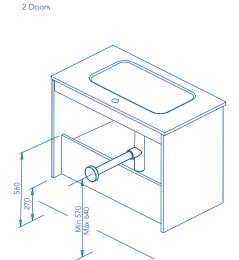
WHITE

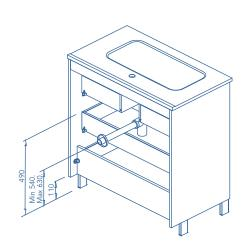
ANTHRACITE

Rear plumbing 7 cm.

2 Drawers







3 Drawers

SIDE PANELS	FRONTS	DRAWERS			HANDLE	FINISHES	SIDE PANEL FINISHES	FRONT FINISHES	RANGE WIDERING	
Fibreboard 16 mm	Fibreboard 16 mm	Partially extraction Hettich	Grey textile interior	Soft close	Integral front handle	Melamine	Flat lacqering	Flat lacqering	D-46	Wall hanging

Dimensions indicated in the drawing are based on the level of the whole leg, in case of wall hanging the furniture dimensions also may vary. The measures of these schemes are represented in mm.